
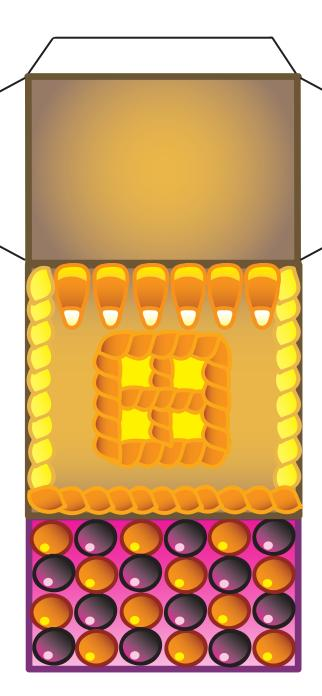
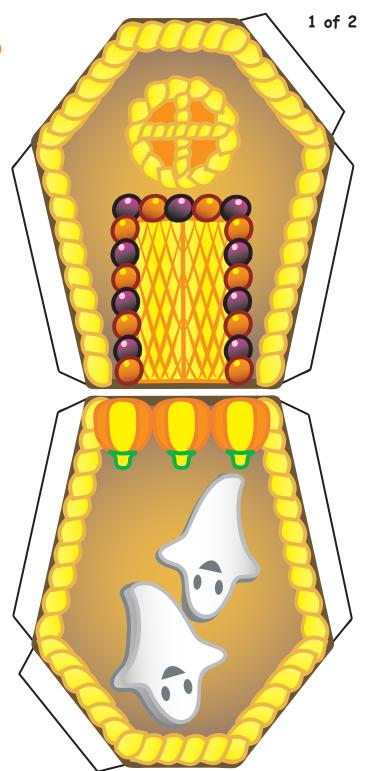
Make a Haunted House Candy Container







© Disney spoonful.com



Make a Haunted House Candy Container

Step 1: Print out on card stock. Cut out the boxes and fold along the lines. Assemble as shown.

Step 2: Pour in your yummy treats and enjoy!